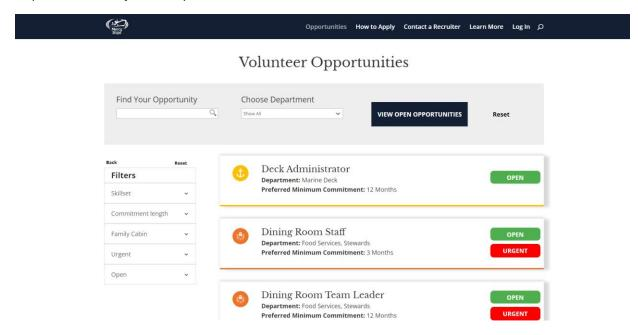
# Application guide



### Where to start?

- Go to: <u>opportunities.mercyships.org</u>
- Search for a position among the different departments. Click on the title to view more about the requirements and job description.



• If the position you are interested in is open for application, click on **Apply now** to start your online application.

Please note that if you are interested in several roles, apply for your favorite one, and mention the others in the «remarks» section at the very end of your application.

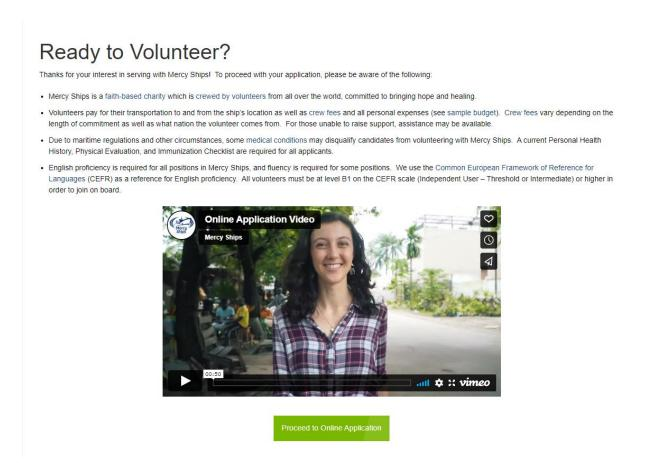


If the position you are interested in is not open for application, because there are enough candidates at the moment, click on "I'm interested" to receive updates in the future. The situation can change quickly!

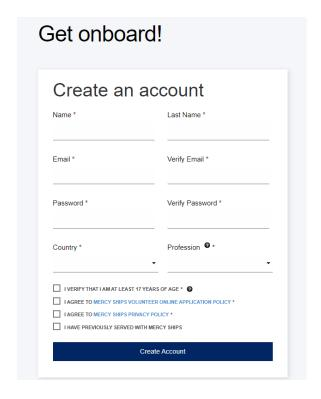


# How to submit an application

• After you click on the «Apply now» button, there will be an introduction page containing information about requirements for serving. Read it carefully then click on «Proceed to Online Application».



• At this stage, you need to create an account, which will enable you to receive information and updates about your tasks throughout the entire process.



- Activate your account by clicking on the link that you received by the email provided.
- Once your account is activated, you can login and start filling in the requested information.

Please note that all the information you enter is automatically saved, which means that you can start one day and finish the next, for example. You can also fill out the various sections in your preferred order.

<u>Personal information</u>: Here you can indicate your preferred service dates and preferred duration of commitment. These dates don't need to be exact, they are just meant to give an indication of your availability. **Please note that, the greater your flexibility, the higher the chance to receive service dates**.

<u>Education / Employment History</u>: Here you can attach your CV. It needs to be in English! A simplified translation of your current CV is enough.

<u>Self-disclosure</u>: Here, you will have to answer a few questions that will feel like a light version of a criminal record check (yes/no).

<u>Personal Profile</u>: In this section, you will have to answer more personal questions regarding your motivation for serving with Mercy Ships.

<u>Licenses (qualifications)</u>: Here you can attach your diplomas or any other official documentation confirming your skills. It is also possible to upload them in a later stage of your application.

Language Skills: In this section, indicate your level for each language you speak.

Skills checklist: Depending on the role, you will be asked to specify your skills in that area.

<u>Health Requirements</u>: Here you can download a form regarding immunization requirements. At this stage of your application however, this is only for your information. In a later stage of your application, you will be asked to fill out a personal health history, provide a physician's evaluation and immunization checklist.

<u>Remarks</u>: In this section, indicate other positions that you are interested in, if you're applying as a couple, or any other relevant information.

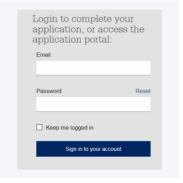
At last, don't forget to submit your application!

IMPORTANT! The entire application process needs to be done in English only!

### What's next?

Congratulations on your application! Here are the next steps:

- The staffing team in the USA will receive your application and you will be assigned a coordinator who
  will be your main point of contact during the entire process. The Belgian office is also here to help you,
  and guide you along the way.
- This volunteer coordinator will contact you via the **application portal** to introduce themselves and assign tasks for you to fulfill in your «Task Center».
- Make sure you check your online account regularly to see if you've received new messages or tasks. To do this, you can go directly to apply.mercyships.org and «Log in» there.



# The progress of your application

### More info needed

As soon as your coordinator takes the lead on your application, he/she will start with assigning you your first tasks:

### • Personal Health History

It's a form that needs to be filled out which gives an overview of your state of health. The maritime laws we are submitted to require that all our volunteers are in good health!

### Volunteer Guidebook

It is important to review essential information about volunteering before proceeding with the application process.

### • Professional reference

It is best to have this form completed by a (former) employer or supervisor. If you have retired or have not worked for a long time, this form can be replaced by a Friend reference if necessary.

### • Spiritual Reference

Have this form filled out by a (spiritual) mentor, coach or close friend who can attest to your good character.

Usually, our international team will also request you to complete an *online interview*. The purpose of this is to see you and to get to know you in person. The recording is also available for the department heads on the ship, for whom the distance is even greater.

Depending on your profile, your coordinator can ask you for additional information of any type, particularly regarding your professional skills.

Be prepared to spend time with your volunteer coordinator, fulfilling all formalities and tasks!



### **Under review**

Once your tasks are completed, Mercy Ships begins reviewing the application. All applications go through a medical review and a role review prior to final acceptance onboard.

### Accepted

If your application is accepted, there will be 2 options:

- 1. Application accepted with service dates proposal: you will be asked to complete your next tasks.
- 2. Application accepted, but with no immediate availability for the desired role: you will be placed in our Talent Community and be kept updated.

### **Pre-Ship**

When dates are offered and confirmed by you, the preparations for your journey can begin.

Don't underestimate the time you need to get all necessary immunizations, to upload travel documents, to get insurance documents and thoroughly prepare for your volunteer service.

Before your departure, you will also be asked to take some online courses to be well prepared for your field service.

Thanks for all your time and efforts during this phase. Please reach out to our office if you have any questions!

# **Talent Community**

Our Talent Community is in fact a database of candidates whose applications have been accepted, but for whom there are no dates yet available for their preferred roles.

This is a very useful tool for our international recruiters during staffing periods, when they send out service dates to all applicants in order to fill the staffing schedule of the ship.

Also, If there is an urgent need, you are the first ones to be contacted to fill in the role.

You will receive regular updates from the ship and once service dates are offered and accepted by you, the preship procedure is facilitated as most tasks have already been completed.

Being part of the Talent Community requires some patience, but it has many advantages!



# Don't hesitate to contact our Belgian team to support you along the way!

<u>vrijwilliger@mercyships.be</u> (NL, ENG) volontaire@mercyships.be (FR)

Mieke - Coordination (+32 486 80 21 90)

Annick – Communication (+32 486 83 00 57)

*Gerd – Volunteer (+32 494 31 52 13)*